

Catalog #QC-17





Quick Coupling Technologies, a division of Pressure Components Inc., has been established to focus exclusively on hydraulic Quick Disconnect Couplings, Check Valves and Ball Valves.

With experience in industry since 1985, we bring to the market a highly engineered, yet economical line of products. Our couplings are designed to meet today's most common interchange profiles.

Here are some of the services that have kept our customers coming back for almost 32 years.

- Highest quality product standards
- Technical support
- ISO-9001-2000 Certified Manufacturers
- Same day shipping on all in stock items
- No minimum purchase
- All major credit cards accepted



TABLE OF CONTENTS

-	PAGE
	QC-AG AGRICULTURAL INTERCHANGE (POPPET TYPE) 2-3
-34	QC-AG AGRICULTURAL INTERCHANGE (BALL TYPE) 4-5
-	QC-V SERIES VEP SCREW TYPE INTERCHANGE
Ja	QC-HP SERIES HIGH PRESSURE SCREW TYPE INTERCHANGE
H	QC-A SERIES ISO-A INTERCHANGE10-11
	QC-B SERIES ISO-B INTERCHANGE - STEEL
	QC-B SERIES ISO-B INTERCHANGE - STAINLESS STEEL
and	QC-FF SERIES FLUSH FACE ISO-16028 INTERCHANGE
	QC-FB SERIES WING NUT
04	QC-ST SERIES STRAIGHT THROUGH
	QC-SV SERIES HIGH PRESSURE BALL VALVES
1	QC-BV SERIES LOW PRESSURE BALL VALVES
00	QC-CV SERIES HARD SEAT CHECK VALVES
	INTERCHANGE CHART/WARNINGS 28
	TERMS & CONDITIONS





QC-AG POPPET TYPE HYDRAULIC QUICK COUPLING (STEEL)

Socket with valve Plug with valve



Features

QC-AG Series couplings feature:

- Poppet valves to prevent uncoupled leakage
- Critical parts are hardened for durability
- Dependable ball-locking mechanism holds the mating halves together
- Socket and plug are precision machined from solid bar stock
- QC-AG Series conforms to the ISO 5675 Standard
- Interchangeable with PARKER 4000 Series STUCCHI IR-V Series, Safeway S20 Series, and others

See interchange chart on page 28

Applications

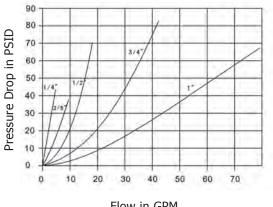
The QC-AG series couplings bring to the industry a proven design for use on construction equipment, forestry equipment, agricultural machinery, oil tools, steel mill machinery and other demanding hydraulic applications.

Specifications

Body Size (in)	1/4"	3/8"	1/2"	3/4"	1"
Rated Pressure (PSI)	5000	4000	4000	3000	3000
Rated Flow (GPM)	3	6	12	28	50
Temperature Range (std seals)	-22°F to +230°F				
Standard seal material is BUNA					
Safety Factor 4:1					

Performance

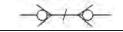
QC-AG Series (1/4", 3/8", 1/2", 3/4", 1") Test Fluid: Oil-200SUS



Flow in GPM 1 GPM = 3.78 L/Min 1PSID = 0.0069 Mpa



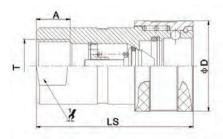
QC-AG POPPET TYPE HYDRAULIC QUICK COUPLING (STEEL)



Socket with valve Plug with valve

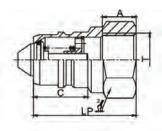
Socket



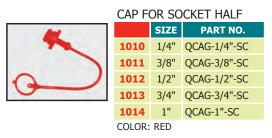


Plug





Dust Protectors



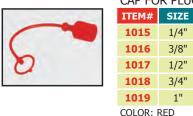
ITEM#	PART NO.	LS	фD	16	Α	т
1000	QCAG-14F-NPT-1/4"-P	53.5	27.6	19	12.5	1/4" NPTF
1001	QCAG-38F-NPT-3/8"-P	63	34	24	13	3/8" NPTF
1002	QCAG-12F-NPT-1/2"-P	67	38.5	30	18	1/2" NPTF
1003	QCAG-34F-NPT-3/4"-P	81	47.5	35	18	3/4" NPTF
1004	QCAG-1F-NPT-1"-P	97.5	56.2	41	21	1" NPTF
DIMENSIO	NS IN MM					

PUSH-PULL STYLE: Double Acting Sleeve

ITEM#	PART NO.	LP	фD	1Å	A	т
1921	QCAG-12F-SAE-3/4"-16-PP	66	38	27	18	3/4"-16 SAE
1002-1	QCAG-12F-SAE-7/8"-14-PP	66	38	27	18	7/8"-14 SAE
1922	QCAG-12F-NPT-3/4"-PP	69	38	34	18	3/4" NPTF
1920	QCAG-12F-NPT-1/2"-PP	66	38	27	18	1/2" NPTF
DIMENSIONS IN MM						

ITEM#	PART NO.	LP	С	2	Α	т
1005	QCAG-14M-NPT-1/4"-P	36	23	19	12.5	1/4" NPTF
1006	QCAG-38M-NPT-3/8"-P	40	28.5	24	13	3/8" NPTF
1007	QCAG-12M-NPT-1/2"-P	46	29	27	18	1/2" NPTF
1007-2	QCAG-12M-SAE-3/4"-16-P	64	27	27	18	3/4"-16 SAE
1007-1	QCAG-12M-SAE-7/8"-14-P	64	27	27	18	7/8"-14 SAE
1925	QCAG-12M-NPT-3/4"-P	64	34	27	18	3/4" NPTF
1008	QCAG-34M-NPT-3/4"-P	49	34	33.5	18	3/4" NPTF
1009	QCAG-1M-NPT-1"-P	64	41	41	21	1" NPTF

DIMENSIONS IN MM



CAP FOR PLUG HALF

1/4"

PART NO.

QCAG-1/4"-PC

3/8" QCAG-3/8"-PC 1/2" QCAG-1/2"-PC 3/4" QCAG-3/4"-PC QCAG-1"-PC 1" COLOR: RED

NOTE: Poppet Type Couplings on this page and Ball Type Couplings on page 5 are 100% interchangeable.





QC-AG BALL TYPE HYDRAULIC QUICK COUPLING (STEEL)

Socket with valve Plug with valve



Features

QC-AG Series couplings feature:

- Hardened, chrome alloy balls
- Critical parts are hardened for durability
- Dependable ball-locking mechanism holds the mating halves together
- Socket and plug are precision machined from solid bar stock
- QC-AG Series conforms to the ISO 5675 Standard
- Interchangeable with PARKER 4000 Series FASTER NV/NS Series, Safeway S20 Series and others

See interchange chart on page 28

Applications

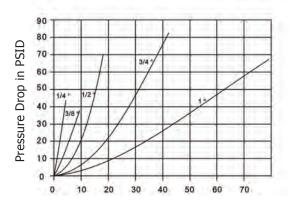
The QC-AG series couplings bring to the industry a proven design for use on construction equipment, forestry equipment, agricultural machinery, oil tools, steel mill machinery and other demanding hydraulic applications.

Specifications

Body Size (in)	1/4"	3/8"	1/2"	3/4"	1"
Rated Pressure (PSI)	5000	4000	4000	3000	3000
Rated Flow (GPM)	3	6	12	28	50
Temperature Range (std seals)	-22°F to +230°F				
Standard seal material is BUNA					
Safety Factor 4:1					

Performance

QC-AG Series (1/4", 3/8", 1/2", 3/4", 1") Test Fluid: Oil-200SUS



Flow in GPM 1 GPM = 3.78 L/Min 1PSID = 0.0069 Mpa



QC-AG BALL TYPE HYDRAULIC QUICK COUPLING (STEEL)

Socket with valve Plug with valve

Socket



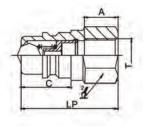
A		ANT I	TICA	1
777	TILL IN	YM		
-t			-	
			Ø	

ITEM#	PART NO.	LS	фD	1 d	A	т	
1020	QCAG-14F-NPT-1/4"	53.5	27.6	19	12.5	1/4" NPTF	
1021	QCAG-38F-NPT-3/8"	63	34	24	13	3/8" NPTF	
1022	QCAG-12F-NPT-1/2"	66	38.5	27	16	1/2" NPTF	
1023	QCAG-34F-NPT-3/4"	82.5	48.5	34	19	3/4" NPTF	
1024	QCAG-1F-NPT-1"	96.5	56.2	41	21	1" NPTF	
DIMENSIONS IN MM							

Double Acting, Push-Pull Sockets Available. See page 3.

Plug





ITEM#	PART NO.	LP	С	2	Α	Т
1025	QCAG-14M-NPT-1/4"	36	18.5	19	12.5	1/4" NPTF
1026	QCAG-38M-NPT-3/8"	40	22	24	13	3/8" NPTF
1027	QCAG-12M-NPT-1/2"	43.5	27	27	16	1/2" NPTF
1028	QCAG-34M-NPT-3/4"	53.5	32	34	19	3/4" NPTF
1029	QCAG-1M-NPT-1"	63	38	41	21	1" NPTF

DIMENSIONS IN MM

Dust Protectors



CAP FOR SOCKET HALF						
ITEM#	SIZE	PART NO.				
1010	1/4"	QCAG-1/4"-SC				
1011	3/8"	QCAG-3/8"-SC				
1012	1/2"	QCAG-1/2"-SC				
1013	3/4"	QCAG-3/4"-SC				
1014	1"	QCAG-1"-SC				
COLOR: RED						



CAP FOR PLUG HALF

TIEM#	SIZE	PART NO.			
1015	1/4"	QCAG-1/4"-PC			
1016	3/8"	QCAG-3/8"-PC			
1017	1/2"	QCAG-1/2"-PC			
1018	3/4"	QCAG-3/4"-PC			
1019	1"	QCAG-1"-PC			
COLOR: RED					

PLEASE ORDER BY ITEM #





QC-V SERIES SCREW TYPE COUPLING (STEEL)

Socket with valve Plug with valve



Features

QC-V Series couplings feature:

- Connect and disconnect under pressure Up to 4350 PSI
- Zinc nickel plating standard
- Two stage valve protects sealing components during pressurized connection and disconnection
- Flush face design avoids fluid loss and air inclusion
- Easy clean surfaces, limiting contamination
- Interchangeable with STUCCHI VEP Series, DNP PST4 Series PARKER FET Series, VOSWINKEL FT Series and others

See interchange chart on page 28

Applications

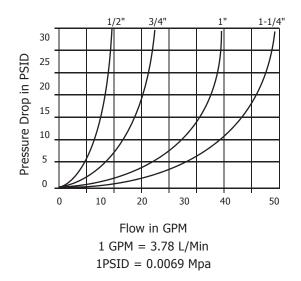
The QC-V series couplings are widely used on excavators with attachment lines for Grapples, Hammers, Thumbs etc. They are also found on construction equipment applications where a higher working pressure and connect/disconnect under pressure requirements exist.

Specifications

Body Size (in)	1/2"	3/4"	1"	1 1/4"	
Rated Pressure (PSI)	5500	5500	5000	5000	
Rated Flow (GPM)	18	22	32	46	
Temperature Range (std seals) Do not exceed 150°F when connecting and disconnecting	-22°F to +230°F				
Standard seal material is BUNA					
Safety Factor 2.5:1					

Performance

QC-V Series (1/2", 3/4", 1", 1-1/4")





2

3

D

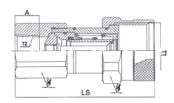
QC-V SERIES SCREW TYPE COUPLING (STEEL)

Socket with valve Plug with valve

Socket

Plug





QCV-12F-NPT-1/2" 1030-1 82 49 36 45 1/2" NPTF 1030 QCV-34F-NPT-3/4" 3/4" NPTF 84.9 53.8 41 50 1031 QCV-1F-NPT-1" 99.7 58.8 46 55 1" NPTF 1032 QCV-114F-NPT-1-1/4" 106.8 69.8 55 65 1-1/4" NPTF QVC-12F-SAE-3/4"-16 1033-1 82 49 36 45 3/4"-16 SAE 1033 QCV-34F-SAE-1-1/16" 84.9 53.8 41 50 1-1/16"-12 SAE 1034 QCV-1F-SAE-1-5/16" 58.8 55 1-5/16"-12 SAE 99.7 46 1035 QCV-114F-SAE-1-5/8" 106.8 69.8 55 65 1-5/8"-12 SAE

LS

DIMENSIONS IN MM

ITEM#

PART NO.

ITEM#	PART NO.	LP	С	16	T1	Т2
1036-1	QCV-12M-NPT-1/2"	94	44	36	M40X2	1/2" NPTF
1036	QCV-34M-NPT-3/4"	99	49.8	41	M45X3	3/4" NPTF
1037	QCV-1M-NPT-1"	113.6	54.8	46	M50X3	1" NPTF
1038	QCV-114M-NPT-1-1/4"	123.4	64.5	55	M58X3	1-1/4" NPTF
1039-1	QCV-12M-SAE-3/4"-16	94	44	36	M40X2	3/4"-16 SAE
1039	QCV-34M-SAE-1-1/16"-12	99	49.8	41	M45X3	1-1/16"-12 SAE
1040	QCV-1M-SAE-1-5/16"-12	113.6	54.8	46	M50X3	1-5/16"-12 SAE
1041	QCV-114M-SAE-1-5/8"	123.4	64.5	55	M58X3	1-5/8"-12 SAE

DIMENSIONS IN MM

Dust Protectors



CAP FOR SOCKET HALF (Aluminum)			
ITEM#	PART NO.		
1042-1	QCV-1/2"-SC		
1042	QCV-3/4"-SC		
1043	QCV-1"-SC		
1044	QCV-1-1/4"-SC		

COLOR: GREEN

CAP FOR PLUG HALF (Aluminum)				
ITEM#	PART NO.			
1045-1	QCV-1/2"-PC			
1045	QCV-3/4"-PC			
1046	QCV-1"-PC			
1047	1047 QCV-1-1/4"-PC			
COLOR: GREEN				



CORRECT PROCEDURE TO CONNECT AND DISCONNECT THE QC-V SERIES

- 1. Clean all mating surfaces thoroughly then pull socket sleeve forward
- 2. Align socket and plug, pushing/turning the socket sleeve towards the plug while engaging the threads. Allow threads to pull socket into the plug.
- 3. Initial connection should be hand threaded, followed by a wrench.
- 4. Continue to thread socket sleeve into plug until end of sleeve meets plug body.
- 5. To disconnect, use a wrench to break sleeve free and keep socket and plug aligned.

QC-HP SERIES HIGH PRESSURE HYDRAULIC QUICK COUPLING (STEEL)

Socket with valve Plug with valve



IICK COUPLING

TECHNOLOGIES

Features

QC-HP Series couplings feature:

- Machined from solid steel bar stock for durability
- Hard, chrome alloy balls are used for valving. They are spring loaded for positive seating of the valve
- The valve provides a metal-to-metal seal between the ball and coined seat
- The interface seal is polyurethane which resists high pressure extrusion
- A threaded valve retainer provides a valve stop that assures positive valve alignment
- Interchangeable with PARKER 3000 Series, FASTER PVV Series, Enerpac C Series and others

See interchange chart on page 28

Applications

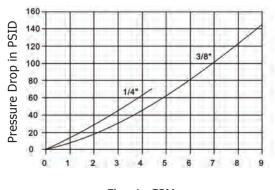
The QC-HP series couplings, with their threaded union locking system and precision ball-type check valves, are designed for extreme high pressure applications such as portable hydraulic jacks.

Specifications

Body Size (in)	1/4" 3/8"
Rated Pressure (PSI)	10,000 10,000
Rated Flow (GPM)	3 6
Temperature Range (std seals)	-22°F to +230°F
Standard seal material is polyuret	chane
Safety Factor 2.5:1	

Performance

QC-HP Series (1/4", 3/8") Test Fluid: Oil-200SUS



Flow in GPM 1 GPM = 3.78 L/Min 1PSID = 0.0069 Mpa



QC-HP SERIES HIGH PRESSURE HYDRAULIC QUICK COUPLING (STEEL)

-2+6

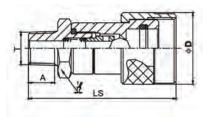
Socket with valve Plug with valve

Socket



ITEM#	PART NO.	LS	фD	16	Α	т
1048	QCHP-14F-NPT-1/4"	59.6	28.5	19	22	1/4" NPTF
1049	QCHP-38F-NPT-3/8"	72.5	35	24	25	3/8" NPTF

DIMENSIONS IN MM

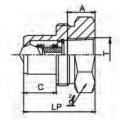


Plug



ITEM#	PART NO.	LP	С	2	Α	т
1050	QCHP-14M-NPT-1/4"	32.5	11.2	19	13	1/4" NPTF
1051	QCHP-38M-NPT-3/8"	35	16	32	13.5	3/8" NPTF

DIMENSIONS IN MM



Dust Protectors



 CAP FOR SOCKET HALF

 ITEM#
 SIZE
 PART NO.

 1052
 1/4"
 QCHP-1/4"-SC

 1053
 3/8"
 QCHP-3/8"-SC

 STEEL WITH CHAIN
 VECHAIN



CAP FOR PLUG HALF

 ITEM#
 SIZE
 PART NO.

 1054
 1/4"
 QCHP-1/4"-PC

 1055
 3/8"
 QCHP-3/8"-PC

 STEEL WITH CHAIN
 VIEL



QC-A SERIES HYDRAULIC QUICK COUPLING (STEEL)

Socket with valve Plug with valve



Specifications

Body Size (in)	1/4"	3/8"	1/2"	3/4"
Rated Pressure (PSI)	5000	4000	4000	3000
Rated Flow (GPM)	3	6	12	28
Body Size (in)	1"	1 1/4"	1 1/2"	2"
Rated Pressure (PSI)	3000	3000	2000	2000
Rated Flow (GPM)	50	88	200	240
Temperature Range (std seals)		-22°F to	+230°F	
Standard seal material is BUNA				
Safety Factor 4:1				

Applications

QC-A series couplings bring to the industry a proven design for use on construction equipment, forestry equipment, agricultural machinery, oil tools, oil equipment, steel mill machinery and other demanding hydraulic applications.

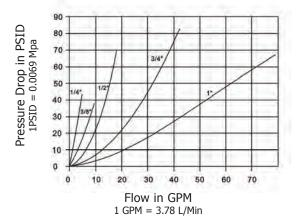
Features

QC-A Series couplings feature:

- New valve design can resist damage from high flow and high impulse
- Poppet valves prevent uncoupled leakage
- Critical parts are hardened for durability
- Dependable ball-locking mechanism holds the mating halves together
- Socket and plug are precision machined from solid bar stock
- New plating treatment provides advanced anti-rust performance
- QC-A Series conforms to the ISO7241-A Standard
- Interchangeable with PARKER 6600 Series, FASTER ANV Series, EATON 5600 Series and others.
- Stainless Steel available contact QCT for details
- See interchange chart on page 28

Performance

QC-A Series (1/4", 3/8", 1/2", 3/4", 1") Test Fluid: Oil-200SUS



Please contact QCT for 1 1/4" - 2" pressure drop information.

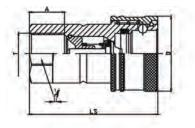


QC-A SERIES HYDRAULIC QUICK COUPLING (STEEL)

Socket with valve Plug with valve

Socket



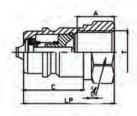


ITEM#	PART NO.	LS	фD	16	Α	Т
1056	QCA-14F-NPT-1/4"	50	26	19	13	1/4" NPTF
1057	QCA-38F-NPT-3/8"	57.1	31.5	22	16	3/8" NPTF
1058	QCA-12F-NPT-1/2"	66	38.5	27	18	1/2" NPTF
1059	QCA-34F-NPT-3/4"	82.5	48	34	20.5	3/4" NPTF
1060	QCA-1F-NPT-1"	100	56	41	20.5	1" NPTF
1211	QCA-114F-NPT-1-1/4"	117	69.5	50	25	1-1/4" NPTF
1212	QCA-112F-NPT-1-1/2"	133	84	60	27	1-1/2" NPTF
1213	QCA-2F-NPT-2"	165	99	75	26	2" NPTF

DIMENSIONS IN MM

Plug





Dust Protectors

ITEM#	PART NO.	LP	С	2	Α	т
1061	QCA-14M-NPT-1/4"	38.5	15	19	12	1/4" NPTF
1062	QCA-38M-NPT-3/8"	39	19	22	16	3/8" NPTF
1063	QCA-12M-NPT-1/2"	44	29	27	18	1/2" NPTF
1064	QCA-34M-NPT-3/4"	55	29	34	20.5	3/4" NPTF
1065	QCA-1M-NPT-1"	66	35	41	20.5	1" NPTF
1214	QCA-114M-NPT-1-1/4"	75	45	46	25	1-1/4" NPTF
1215	QCA-112M-NPT-1-1/2"	83.5	55	52	27	1-1/2" NPTF
1216	QCA-2M-NPT-2"	105	65	64	28	2" NPTF

DIMENSIONS IN MM

CAP FOR SOCKET HALF					
	ITEM#	SIZE	PART NO.		
	1066	1/4"	QCA-1/4"-SC		
	1067	3/8"	QCA-3/8"-SC		
1	1012	1/2"	QCAG-1/2"-SC		
	1068	3/4"	QCA-3/4"-SC		
	1069	1"	QCA-1"-SC		
	1220	1-1/4"	QCA-1-1/4"-SC		
	1221	1-1/2"	QCA-1-1/2"-SC		
	1222	2"	QCA-2"-SC		
COLOR: RED					



CAP FOR PLUG HALF

ITEM#	SIZE	PART NO.		
1070	1/4"	QCA-1/4"-PC		
1071	3/8"	QCA-3/8"-PC		
1017	1/2"	QCAG-1/2"-PC		
1072	3/4"	QCA-3/4"-PC		
1073	1"	QCA-1"-PC		
1223	1-1/4"	QCA-1-1/4"-PC		
1224	1-1/2"	QCA-1-1/2"-PC		
1225	2"	QCA-2"-PC		
COLOR: RED				



QC-B SERIES HYDRAULIC QUICK COUPLING (STEEL)

Socket with valve Plug with valve



Features

QC-B Series couplings feature:

- Poppet valves prevent uncoupled leakage
- Critical parts are hardened for durability
- Dependable ball-locking mechanism holds the mating halves together
- Socket and plug are precision machined from solid bar stock
- QC-B Series conforms to the ISO7241-B Standard
- Interchangeable with PARKER 60 Series, FASTER HNV Series, EATON HK Series and others

See interchange chart on page 28

Applications

QB-B series couplings are used across the spectrum of hydraulic applications. These double shut-off couplings can be found anywhere that fluid transfer lines need to be connected and disconnected for operation or maintenance of equipment.

QB-B series couplings are used in construction equipment, forestry equipment, agricultural machinery, oil tools, oil equipment, steel mill machinery and other demanding hydraulic applications.

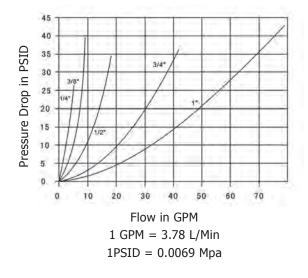
Specifications

Body Size (in)	1/4"	3/8"	1/2"	3/4"	1"
Rated Pressure (PSI)	5000	4000	4000	3000	3000
Rated Flow (GPM)	3	6	12	28	50
Temperature Range (std seals)	-22°F to +230°F				
Standard seal material is BUNA					
Safety Factor 4:1					

Performance

QC-B Series (1/4", 3/8", 1/2", 3/4", 1")

Test Fluid: Oil-200SUS





QC-B SERIES HYDRAULIC QUICK COUPLING (STEEL)

PART NO.

QCB-14F-NPT-1/4"

QCB-38F-NPT-3/8"

QCB-12F-NPT-1/2"

QCB-34F-NPT-3/4"

QCB-14F-SAE-9/16"-18

QCB-38F-SAE-3/4"-16

QCB-12F-SAE-7/8"-14

QCB-34F-SAE-1-1/16"-12

QCB-1F-SAE-1-5/16"-12

QCB-14M-NPT-1/4"

QCB-38M-NPT-3/8"

QCB-12M-NPT-1/2"

QCB-34M-NPT-3/4"

QCB-14M-SAE-9/16"-18

QCB-38M-SAE-3/4"-16

QCB-12M-SAE-7/8"-14

QCB-34M-SAE-1-1/16"-12

QCB-1M-SAE-1-5/16"-12

QCB-1M-NPT-1"

PART NO.

QCB-1F-NPT-1"

PART NO.

ITEM#

1074

1075

1076 1077

1078

ITEM#

9730

9731

9732

9733

9734

1079

1080

1081

1082

1083

ITEM#

9735

9736

9737

9738

9739

DIMENSIONS IN MM

DIMENSIONS IN MM

ITEM# PART NO.

LS

58

65

74

92

103

LP

58

65

74

92

103

LS

36

40

46.5

56

63

LP

36

40

46.5

56

63

фD

28.5

35

44.5

54

63.5

С

28.5

35

44.5

54

63.5

фD

22.8

25

28

36

35.5

С

22.8

25

28

36

35.5

16

19

24

36

41

2

19

24

36

41

1

19

24

27

36

45

2

19

24

27

36

45

13

13

22

23

Α

13

22

23

A

13

13

17

22

23

Α

13

13

17

22

26.5 20.5 1/2" NPTF



Т

1/4" NPTF

3/8" NPTF

3/4" NPTF

1" NPTF

9/16"-18 SAE

1-1/16"-12 SAE

1-5/16"-12 SAE

1/4" NPTF

3/8" NPTF

1/2" NPTF

3/4" NPTF

Т

9/16"-18 SAE

3/4"-16 SAE

7/8"-14 SAE

23 1-5/16"-12 SAE

1-1/16"-12 SAE

1" NPTF

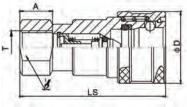
13 3/4"-16 SAE

26.5 20.5 7/8"-14 SAE

Socket with valve Plug with valve

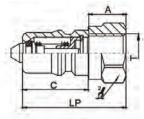
Socket





Plug





Dust Protectors

	CAP FOF	2
11	ITEM#	
-	1084	
	1085	
0	1086	
•	1087	
	1088	

CAP FOR SOCKET HALF							
ITEM#	SIZE	PART NO.					
1084 1/4" QCB-1/4"-SC							
1085 3/8" QCB-3/8"-SC							
1086	1/2"	QCB-1/2"-SC					
1087	3/4"	QCB-3/4"-SC					
1088	1088 1" QCB-1"-SC						
COLOR: RED							



CAP FOR PLUG HALF

ITEM#	SIZE	PART NO.					
1089	1/4"	QCB-1/4"-PC					
1090	3/8"	QCB-3/8"-PC					
1091	1/2"	QCB-1/2"-PC					
1092	3/4"	QCB-3/4"-PC					
1093	1" QCB-1"-PC						
COLOR: R	COLOR: RED						

		000	
. A.			
711	150	77	The
1	The second		ΠΨ
4	1	The second se	1 1
$\langle \rangle$		R	

PLEASE ORDER BY ITEM



Socket with valve Plug with valve



UICK COUPLING

TECHNOLOGIES

Features

QC-B Series couplings feature:

- Poppet valves prevent uncoupled leakage
- Viton Seals Standard
- Dependable ball-locking mechanism holds the mating halves together
- Socket and plug are precision machined from solid bar stock
- QC-B Series conforms to the ISO7241-B Standard
- Interchangeable with PARKER 60 Series, FASTER HNV Series, AEROQUIP FD45 Series, EATON HK Series and others

See interchange chart on page 28

Applications

The QC-B series couplings can be found anywhere that fluid transfer lines need to be connected and disconnected for operation or maintenance of equipment and where corrosion resistance is essential.

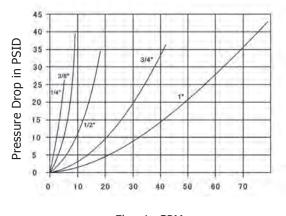
QC-B series couplings are used in construction equipment, forestry equipment, agricultural machinery, oil rigs, oil tools, oil equipment, steel mill machinery and other demanding hydraulic applications.

Specifications

Body Size (in)	1/4"	3/8"	1/2"	3/4"	1"	
Rated Pressure (PSI)	3500	3000	2000	1500	1500	
Rated Flow (GPM)	3	6	12	28	50	
Temperature Range (std seals)	-22°F to +230°F					
Standard seal material is VITON						
Safety Factor 4:1						

Performance

QC-B Series (1/4", 3/8", 1/2", 3/4", 1") Test Fluid: Oil-200SUS



Flow in GPM 1 GPM = 3.78 L/Min 1PSID = 0.0069 Mpa



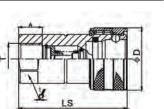
QC-B SERIES HYDRAULIC QUICK COUPLING (316 STAINLESS STEEL)

-2+6-

Socket with valve Plug with valve

Socket



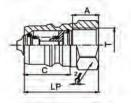


ITEM#	PART NO.	LS	фD	16	A	т
1094	QCB-SS-14F-NPT-1/4"	58	27	19	13	1/4" NPTF
1095	QCB-SS-38F-NPT-3/8"	65	35	24	13	3/8" NPTF
1096	QCB-SS-12F-NPT-1/2"	73.5	42	30	17	1/2" NPTF
1097	QCB-SS-34F-NPT-3/4"	92	54	36	22	3/4" NPTF
1098	QCB-SS-1F-NPT-1"	103	65	41	23	1" NPTF

DIMENSIONS IN MM

Plug





ITEM#	PART NO.	LP	С	2	A	т
1099	QCB-SS-14M-NPT-1/4"	36	22.8	19	13	1/4" NPTF
1100	QCB-SS-38M-NPT-3/8"	40	25	24	13	3/8" NPTF
1101	QCB-SS-12M-NPT-1/2"	46.5	28	27	17	1/2" NPTF
1102	QCB-SS-34M-NPT-3/4"	56	36	36	22	3/4" NPTF
1103	QCB-SS-1M-NPT-1"	63	35.5	45	23	1" NPTF

DIMENSIONS IN MM

Dust Protectors

	CAP FOR SOCKET HALF					
	ITEM#	SIZE	PART NO.			
-	1084	1/4"	QCB-1/4"-SC			
	1085	3/8"	QCB-3/8"-SC			
a	1086	1/2"	QCB-1/2"-SC			
5	1087	3/4"	QCB-3/4"-SC			
	1088	1"	QCB-1"-SC			
COLOR: RED						



CAP FOR PLUG HALF ITEM# SIZE PART NO.

1089	1/4"	QCB-1/4"-PC			
1090	3/8"	QCB-3/8"-PC			
1091	1/2"	QCB-1/2"-PC			
1092	3/4"	QCB-3/4"-PC			
1093 1" QCB-1"-PC					
COLOR: RED					



QC-FF SERIES FLUSH FACE HYDRAULIC COUPLING (STEEL)

Socket with valve Plug with valve



The QC-FF series couplings are widely used in the public utility market where hydraulic oil spillage can constitute a serious safety hazard.

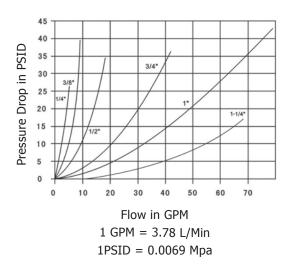
QC-FF series couplings are also used for the quick change of hydraulic tools in construction, railway, maintenance and mining industries and are commonly found on excavators and skid steer loaders.

Specifications

ISO SIZE/BODY SIZE	6.3 (1/4")	10 (3/8")	12.5 (1/2")		19 (3/4")	25 (1")	
Rated Pressure (PSI)	4350	4350	4350	3625	3625	3000	
Rated Flow (GPM)	3	6	12	28	50	70	
Temperature Range		-22°	F to +2	30°F			
Spillage (ML)	.015	.015	.020	.020	.15	.25	
Air Inclusion (ML)	.020	.020	.070	.070	.100	.20	
Standard seal material is Buna							
Safety Factor 4:1							

Performance

QC-FF Series (1/4", 3/8", 1/2", 5/8", 3/4", 1") Test Fluid: Oil-200SUS





Features

QC-FF Series couplings feature:

- New valve design resists damage from high impulse applications
- Sleeve Lock prevents accidental disconnection
- Anti-Blowout Nitrile/PTFE bonded seal to prevent damage during severe applications
- Durable ball-locking mechanism insures a reliable connection
- Flush Face Valving to reduce air inclusion upon connection and spillage upon disconnection
- New plating treatment provides advanced anti corrosion performance
- QC-FF Series conforms to the ISO16028 Standard
- Interchangeable with PARKER FF/FE/FEM Series, STUCCHI A-PREMIER Series, EATON FF Series, SAFEWAY FF Series and others

See interchange chart on page 28



Do not use as swivels. Rotation under pressure will result in excessive wear.



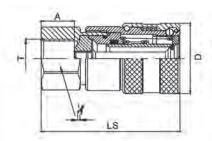
QC-FF SERIES FLUSH FACE HYDRAULIC COUPLING (STEEL) NPT THREADS

Socket with valve Plug with valve

Socket NPT

Plug NPT





ITEM#	ISO SIZE	PART NO.	LS	ФD	1 /	A	т
1104	6.3	QCFF-14F-NPT-1/4"	49.2	28	20	14	1/4" NPTF
1105	10	QCFF-38F-NPT-3/8"	68.4	32	24	14	3/8" NPTF
1106	10	QCFF-38F-NPT-1/2"	68.4	32	24	14	1/2" NPTF
1107	12.5	QCFF-12F-NPT-1/2"	75.2	38	32	18	1/2" NPTF
1108	12.5	QCFF-12F-NPT-3/4"	75.2	38	32	18	3/4" NPTF
1109	16	QCFF-58F-NPT-3/4"	80.2	42	36	22	3/4" NPTF
1110-1	19	QCFF-34F-NPT-3/4"	99.9	48	41	23.5	3/4" NPTF
1110	19	QCFF-34F-NPT-1"	99.9	48	41	23.5	1" NPTF
1111-1	25	QCFF-1F-NPT-1"	107	56	55	24	1" NPTF
1111	25	QCFF-1F-NPT-1-1/4"	107	56	55	24	1-1/4" NPTF

DIMENSIONS IN MM

ITEM#	ISO SIZE	PART NO.	LP	С	26	A	т
1112	6.3	QCFF-14M-NPT-1/4"	49.2	15.2	20	14	1/4" NPTF
1113	10	QCFF-38M-NPT-3/8"	55.6	19.5	24	14	3/8" NPTF
1114	10	QCFF-38M-NPT-1/2"	55.6	19.5	24	14	1/2" NPTF
1115	12.5	QCFF-12M-NPT-1/2"	71.5	21.6	32	18	1/2" NPTF
1116	12.5	QCFF-12M-NPT-3/4"	71.5	21.6	32	18	3/4" NPTF
1117	16	QCFF-58M-NPT-3/4"	75	21.6	36	22	3/4" NPTF
1118-1	19	QCFF-34M-NPT-3/4"	93.8	29	41	23.5	3/4" NPTF
1118	19	QCFF-34M-NPT-1"	93.8	29	41	23.5	1" NPTF
1119-1	25	QCFF-1M-NPT-1"	90	55	55	24	1" NPTF
1119	25	QCFF-1M-NPT-1-1/4"	90	55	55	24	1-1/4" NPTF
DIMENSIO	NS IN MM						

Dust Protectors

I.P

C	D

CAP FOR SOCKET HALF							
ITEM# ISO SIZE PART NO.							
1120	6.3	QCFF-1/4"-SC					
1121	10	QCFF-3/8"-SC					
1122	12.5	QCFF-1/2"-SC					
1123	1123 16 QCFF-5/8"-SC						
1124	19	QCFF-3/4"-SC					
1124-1	1124-1 25 QCFF-1"-SC						
COLOR: RE	COLOR: RED						

3	

	CAP FOR PLUG HALF								
	ITEM#	ISO SIZE	PART NO.						
1	1125	6.3	QCFF-1/4"-PC						
5	1126	10	QCFF-3/8"-PC						
11 C	1127	12.5	QCFF-1/2"-PC						
	1128	16	QCFF-5/8"-PC						
	1129	19	QCFF-3/4"-PC						
	1129-1	25	QCFF-1"-PC						
COLOR: RED									

Г

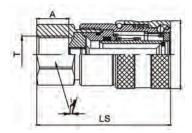


QC-FF SERIES FLUSH FACE HYDRAULIC COUPLING (STEEL) SAE THREADS

Socket with valve Plug with valve

Socket SAE



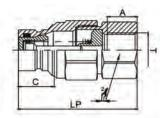


ITEM#	ISO SIZE	PART NO.	LS	фD	16	Α	т
1130	6.3	QCFF-14F-SAE-9/16"-18	49.2	28	20	14	9/16"-18 SAE
1131	10	QCFF-38F-SAE-9/16"-18	68.4	32	24	14	9/16"-18 SAE
1132	10	QCFF-38F-SAE-3/4"-16	68.4	32	24	14	3/4"-16 SAE
1133	12.5	QCFF-12F-SAE-3/4"-16	75.2	38	32	18	3/4"-16 SAE
1134	12.5	QCFF-12F-SAE-7/8"-14	75.2	38	32	18	7/8"-14 SAE
1135	12.5	QCFF-12F-SAE-1-1/16"-12	75.2	38	32	18	1-1/16"-12 SAE
1136	16	QCFF-58F-SAE-3/4"-16	80.2	42	36	22	3/4"-16 SAE
1137	16	QCFF-58F-SAE-7/8"-14	80.2	42	36	22	7/8"-14 SAE
1138	16	QCFF-58F-SAE-1-1/16"-12	80.2	42	36	22	1-1/16"-12 SAE
1139	19	QCFF-34F-SAE-1-1/16"-12	99.9	48	41	23.5	1-1/16"-12 SAE
1140	19	QCFF-34F-SAE-1-5/16"-12	99.9	48	41	23.5	1-5/16"-12 SAE
1141	25	QCFF-1F-SAE-1-5/8"-12	107	56	55	24	1-5/8"-12 SAE

DIMENSIONS IN MM

Plug SAE





ITEM#	ISO SIZE	PART NO.	LP	С	26	Α	т
1142	6.3	QCFF-14M-SAE-9/16"-18	49.2	15.2	20	14	9/16"-18 SAE
1143	10	QCFF-38M-SAE-9/16"-18	55.6	19.5	24	14	9/16"-18 SAE
1144	10	QCFF-38M-SAE-3/4"-16	55.6	19.5	24	14	3/4"-16 SAE
1145	12.5	QCFF-12M-SAE-3/4"-16	71.5	21.6	32	18	3/4"-16 SAE
1146	12.5	QCFF-12M-SAE-7/8"-14	71.5	21.6	32	18	7/8"-14 SAE
1147	12.5	QCFF-12M-SAE-1-1/16"-12	71.5	21.6	32	18	1-1/16"-12 SAE
1148	16	QCFF-58M-SAE-3/4"-16	75	21.6	36	22	3/4"-16 SAE
1149	16	QCFF-58M-SAE-7/8"-14	75	21.6	36	22	7/8"-14 SAE
1150	16	QCFF-58M-SAE-1-1/16"-12	75	21.6	36	22	1-1/16"-12 SAE
1151	19	QCFF-34M-SAE-1-1/16"-12	93.8	29	41	23.5	1-1/16"-12 SAE
1152	19	QCFF-34M-SAE-1-5/16"-12	93.8	29	41	23.5	1-5/16"-12 SAE
1153	25	QCFF-1M-SAE-1-5/8"-12	90	55	55	24	1-5/8"-12 SAE

DIMENSIONS IN MM

Dust Protectors

0	

CAP FOR SOCKET HALF							
ITEM# ISO SIZE PART NO.							
1120	6.3	QCFF-1/4"-SC					
1121 10 QCFF-3/8"-SC							
1122	12.5	QCFF-1/2"-SC					
1123 16 QCFF-5/8"-SC							
1124	1124 19 QCFF-3/4"-SC						
1124-1 25 QCFF-1"-SC							
COLOR: RE	D						

-
6
4

CAP FOR PLUG HALF

	ITEM#	ISO SIZE	PART NO.
>	1125	6.3	QCFF-1/4"-PC
	1126	10	QCFF-3/8"-PC
	1127	12.5	QCFF-1/2"-PC
	1128	16	QCFF-5/8"-PC
	1129	19	QCFF-3/4"-PC
	1129-1	25	QCFF-1"-PC
	COLOR: RED)	



NEW PRODUCTS ON PAGES 20-27

WING NUT COUPLINGS & CAPS





HIGH PRESSURE STEEL BALL VALVES



NON-VALVED STRAIGHT THROUGH COUPLINGS



LOW PRESSURE BRASS BALL VALVES





QC-FB SERIES SCREW TYPE COUPLING (BRASS)

Socket with valve Plug with valve



Features

QC-FB Series couplings feature:

- Flush face valve keeps spillage and air inclusion to a minimum
- Corrosion resistant brass for a wide range of applications
- Connectable and disconnectable under pressure
- Cast steel wing for durability
- Interchangeable with EATON 5100 Series, PARKER 6100 Series, SAFEWAY S51 Series, DIXON W Series, FASTER FB Series, STUCCHI W Series and others

See interchange chart on page 28

Applications

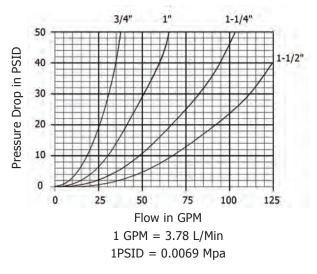
The QC-FB Series Couplings are widely used on wet-line kits for tractor trailers and can be used for submersible pumps, engine test stands and applications requiring connection and disconnection under pressure.

Specifications

BODY SIZE (IN)	3/4"	1"	1 1/4"	1 1/2"
Rated Pressure (PSI)	3000	3000	3000	3000
Temperature Range		-22°F to	+230°F	
Standard seal material is Buna				
Safety Factor 2.5:1				

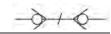
Performance

QC-FB Series (3/4", 1", 1 1/4", 1 1/2") Test Fluid: Oil-200SUS





QC-FB SERIES SCREW TYPE COUPLING (BRASS)



Socket with valve Plug with valve

Socket



	\sum	
1		М

Plug





ITEM#	PART NO.	L3	S 3	S 2	т
1901	QCFB-08-M	79.0	41.0	30.0	1/2" NPT
1903	QCFB-12-M	79.0	41.0	30.0	3/4" NPT
1905	QCFB-16-M	90.0	47.6	40.0	1" NPT
1907	QCFB-20-M	94.0	54.0	47.7	1-1/4" NPT
1909	QCFB-24-M	104.6	63.5	57.2	1-1/2" NPT

DIMENSIONS IN MM

Dust Protectors

1	đ	1			
	-	1		0	2 mg
	5	_	2	1	

CAP FOR SOCKET HALF							
ITEM#	SIZE	PART NO.					
1910	3/4"	QCFBM-12					
1912	1"	QCFBM-16					
1914	1-1/4"	QCFBM-20					
1916	1-1/2"	QCFBM-24					
BRASS WITH STAINLESS CHAIN							



CAP FOR	PLUG HAL	F
ITEM#	SIZE	PA

ITEM#	SIZE	PART NO.
1911	3/4"	QCFBF-12
1913	1"	QCFBF-16
1915	1-1/4"	QCFBF-20
1917	1-1/2"	QCFBF-24
BRASS WI	TH STAINLES	S CHAIN

ITEM#	PART NO.	L2	L4	S1	Т
1900	QCFB-08-F	78.5	103	29.5	1/2" NPT
1902	QCFB-12-F	78.5	130	29.5	3/4" NPT
1904	QCFB-16-F	93.0	111	36.5	1" NPT
1906	QCFB-20-F	101.0	131.8	45.2	1-1/4" NPT
1908	QCFB-24-F	102.0	134.9	50.8	1-1/2" NPT
DIMENCIO					

DIMENSIONS IN MM

QC-ST SERIES NON-VALVED COUPLINGS (STEEL & BRASS)

Socket without valve Plug without valve



Features

QC-ST Series couplings feature:

- Machined from solid bar stock, providing a durable coupling
- Smooth bore opening allows minimal pressure drop and easy cleaning in applications where the same lines are used for more than one media
- Interchangeable with PARKER ST Series, FOSTER FST Series, DIXON E Series, EATON ST Series and others

See interchange chart on page 28

Applications

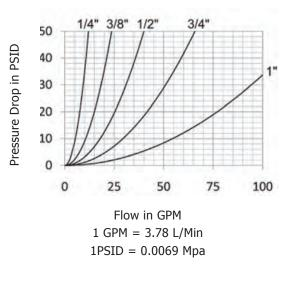
The QC-ST Series couplings are non-valved for applications where maximum flow is required. The smooth open bore offers a very low pressure drop and is ideal for pressure washers, carpet cleaners and mold coolant lines.

Specifications

BODY SIZE (IN)	1/4"	3/8"	1/2"	3/4"	1"
Rated Pressure (Brass)	3000	2500	2000	1600	1600
Rated Pressure (Steel)	5000	4000	3500	2600	2000
Rated Flow (GPM)	8	20	30	70	80
Temperature Range		-	20°F to	+200°F	=
Safety Factor 2.5:1					

Performance

QC-ST Series (1/4", 3/8", 1/2", 3/4", 1") Test Fluid: Oil-200SUS





QC-ST SERIES NON-VALVED STRAIGHT THROUGH (STEEL & BRASS)

 $\rightarrow \leftarrow$

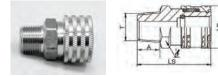
Socket without valve Plug without valve

BRASS Socket - Female Thread

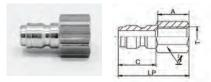




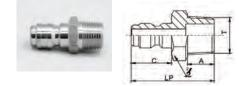
BRASS Socket - Male Thread



BRASS Plug - Female Thread



BRASS Plug - Male Thread

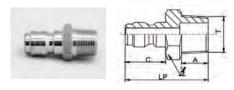


STEEL Plug - Female Thread





STEEL Plug - Male Thread




BRASS						
ITEM#	PART NO.	LS	фD	16	Α	т
1210	QCST-14-F/F-NPT-1/4"-B	37	24	19	12	1/4" NPT
1181	QCST-38-F/F-NPT-3/8"-B	47	29	24	13	3/8" NPT
1182	QCST-12-F/F-NPT-1/2"-B	51	33	29	15	1/2" NPT
1183	QCST-34-F/F-NPT-3/4"-B	53	40	38	19	3/4" NPT
1184	QCST-1-F/F-NPT-1"-B	66	50	44	22	1" NPT
ITEM#	PART NO.	LS	фD	1	А	т
1190	QCST-14-F/M-NPT-1/4"-B	39	24	19	12	1/4" NPT
1191	QCST-38-F/M-NPT-3/8"-B	43	29	24	13	3/8" NPT
1192	QCST-12-F/M-NPT-1/2"-B	53	33	29	15	1/2" NPT
1193	QCST-34-F/M-NPT-3/4"-B	56	40	38	19	3/4" NPT
1194	QCST-1-F/M-NPT-1"-B	61	50	44	24	1" NPT
ITEM#	PART NO.	LP	фD	2	А	т
1195	QCST-14-M/F-NPT-1/4"-B	37	19	17	12	1/4" NPT
1196	QCST-38-M/F-NPT-3/8"-B	41	22	22	13	3/8" NPT
1197	QCST-12-M/F-NPT-1/2"-B	51	26	27	15	1/2" NPT
1198	QCST-34-M/F-NPT-3/4"-B	52	28	30	20	3/4" NPT
1199	QCST-1-M/F-NPT-1"-B	60	30	38	22	1" NPT
ITEM#	PART NO.	LP	С	2	А	т
1185	QCST-14-M/M-NPT-1/4"-B	39	19	14	12	1/4" NPT
1186	QCST-38-M/M-NPT-3/8"-B	43	22	17	13	3/8" NPT
1100	200.00.000					
1187	QCST-12-M/M-NPT-1/2"-B	53	26	22	15	1/2" NPT
				22 27	15 19	1/2" NPT 3/4" NPT
1187	QCST-12-M/M-NPT-1/2"-B	53	26			
1187 1188 1189	QCST-12-M/M-NPT-1/2"-B QCST-34-M/M-NPT-3/4"-B	53 57	26 28	27	19	3/4" NPT
1187 1188	QCST-12-M/M-NPT-1/2"-B QCST-34-M/M-NPT-3/4"-B	53 57	26 28	27	19	3/4" NPT
1187 1188 1189 STEEL	QCST-12-M/M-NPT-1/2"-B QCST-34-M/M-NPT-3/4"-B QCST-1-M/M-NPT-1"-B	53 57 62	26 28 30	27 35	19 22	3/4" NPT 1" NPT
1187 1188 1189 STEEL ITEM#	QCST-12-M/M-NPT-1/2"-B QCST-34-M/M-NPT-3/4"-B QCST-1-M/M-NPT-1"-B PART NO.	53 57 62 LP	26 28 30 C	27 35 2 6	19 22 A	3/4" NPT 1" NPT
1187 1188 1189 STEEL ITEM# 1200	QCST-12-M/M-NPT-1/2"-B QCST-34-M/M-NPT-3/4"-B QCST-1-M/M-NPT-1"-B PART NO. QCST-14-M/F-NPT-1/4"-S	53 57 62 LP 37	26 28 30 C 19	27 35 2 / 17	19 22 A 12	3/4" NPT 1" NPT T 1/4" NPT
1187 1188 1189 STEEL ITEM# 1200 1201	QCST-12-M/M-NPT-1/2"-B QCST-34-M/M-NPT-3/4"-B QCST-1-M/M-NPT-1"-B PART NO. QCST-14-M/F-NPT-1/4"-S QCST-38-M/F-NPT-3/8"-S	53 57 62 LP 37 41	26 28 30 C 19 22	27 35 24 17 22	19 22 A 12 13	3/4" NPT 1" NPT T 1/4" NPT 3/8" NPT
1187 1188 1189 STEEL ITEM# 1200 1201 1202	QCST-12-M/M-NPT-1/2"-B QCST-34-M/M-NPT-3/4"-B QCST-1-M/M-NPT-1"-B PART NO. QCST-14-M/F-NPT-1/4"-S QCST-14-M/F-NPT-3/8"-S QCST-12-M/F-NPT-1/2"-S	53 57 62 LP 37 41 51	26 28 30 19 22 26	27 35 24 17 22 27	19 22 A 12 13 15	3/4" NPT 1" NPT T 1/4" NPT 3/8" NPT 1/2" NPT
1187 1188 1189 STEEL ITEM# 1200 1201 1202 1203 1204	QCST-12-M/M-NPT-1/2"-B QCST-34-M/M-NPT-3/4"-B QCST-1-M/M-NPT-1"-B PART NO. QCST-14-M/F-NPT-1/4"-S QCST-38-M/F-NPT-3/8"-S QCST-38-M/F-NPT-3/8"-S QCST-34-M/F-NPT-3/4"-S QCST-34-M/F-NPT-1"-S	53 57 62	26 28 30 19 22 26 28 30	27 35 17 22 27 30 38	19 22 12 13 15 20 22	3/4" NPT 1" NPT 1/4" NPT 3/8" NPT 1/2" NPT 3/4" NPT 1" NPT
1187 1188 1189 STEEL ITEM# 1200 1201 1202 1203	QCST-12-M/M-NPT-1/2"-B QCST-34-M/M-NPT-3/4"-B QCST-1-M/M-NPT-1"-B PART NO. QCST-14-M/F-NPT-1/4"-S QCST-38-M/F-NPT-3/8"-S QCST-12-M/F-NPT-1/2"-S QCST-34-M/F-NPT-3/4"-S	53 57 62 LP 37 41 51 52	26 28 30 19 22 26 28	27 35 17 22 27 30	19 22 A 12 13 15 20	3/4" NPT 1" NPT 1/4" NPT 3/8" NPT 1/2" NPT 3/4" NPT
1187 1188 1189 STEEL 1200 1201 1202 1203 1204 1204	QCST-12-M/M-NPT-1/2"-B QCST-34-M/M-NPT-3/4"-B QCST-1-M/M-NPT-1"-B QCST-14-M/F-NPT-1/4"-S QCST-14-M/F-NPT-3/8"-S QCST-12-M/F-NPT-3/8"-S QCST-12-M/F-NPT-3/4"-S QCST-14-M/F-NPT-3/4"-S	53 57 62 37 41 51 52 60 LP	26 28 30 19 22 26 28 30 30	27 35 17 22 27 30 38 24	19 22 12 13 15 20 22 A	3/4" NPT 1" NPT 1/4" NPT 1/4" NPT 1/2" NPT 1/2" NPT 1" NPT
1187 1188 1189 STEEL 1200 1201 1202 1203 1204 1204	QCST-12-M/M-NPT-1/2"-B QCST-34-M/M-NPT-3/4"-B QCST-1-M/M-NPT-1"-B PART NO. QCST-14-M/F-NPT-1/4"-S QCST-38-M/F-NPT-3/8"-S QCST-34-M/F-NPT-3/4"-S QCST-14-M/F-NPT-1"-S PART NO. QCST-14-M/M-NPT-1/4"-S	53 57 62 37 41 51 52 60 LP 39	26 28 30 19 22 26 28 30 30 C 19	27 35 17 22 27 30 38 24 14	19 22 12 13 15 20 22 A 12	3/4" NPT 1" NPT 1" NPT 1/4" NPT 3/8" NPT 1/2" NPT 3/4" NPT 1" NPT 1/4" NPT
1187 1188 1189 STEEL 1200 1201 1202 1203 1204 ITEM# 1205 1206	QCST-12-M/M-NPT-1/2"-B QCST-34-M/M-NPT-3/4"-B QCST-1-M/M-NPT-1/-B QCST-14-M/F-NPT-1/4"-S QCST-12-M/F-NPT-3/8"-S QCST-12-M/F-NPT-3/4"-S QCST-14-M/F-NPT-1/2"-S QCST-14-M/F-NPT-1/4"-S QCST-12-M/F-NPT-1/4"-S QCST-12-M/F-NPT-1/4"-S QCST-14-M/F-NPT-3/4"-S QCST-14-M/F-NPT-3/4"-S QCST-14-M/F-NPT-1/4"-S QCST-14-M/M-NPT-1/4"-S	53 57 62 37 41 51 52 60 LP 39 43	26 28 30 19 22 26 28 30 28 30 28 19 22	27 35 17 22 27 30 38 24 14	19 22 12 13 15 20 22 22 A 12 13	3/4" NPT 1" NPT 1/4" NPT 3/8" NPT 1/2" NPT 3/4" NPT 1" NPT 1/4" NPT 3/8" NPT
1187 1188 1189 STEEL 1200 1201 1202 1203 1204 ITEM# 1205 1206 1207	QCST-12-M/M-NPT-1/2"-B QCST-34-M/M-NPT-3/4"-B QCST-1-M/M-NPT-3/4"-B QCST-1-M/M-NPT-1"-B PART NO. QCST-14-M/F-NPT-1/4"-S QCST-12-M/F-NPT-3/8"-S QCST-34-M/F-NPT-3/4"-S QCST-34-M/F-NPT-3/4"-S QCST-14-M/F-NPT-1/2"-S QCST-14-M/M-NPT-1/4"-S QCST-14-M/M-NPT-1/4"-S QCST-14-M/M-NPT-1/4"-S QCST-14-M/M-NPT-1/4"-S QCST-14-M/M-NPT-1/4"-S	53 57 62 37 41 51 52 60 LP 39 43 53	26 28 30 19 22 26 28 30 30 C 19 22 26	27 35 17 22 27 30 38 24 14 17 22	19 22 12 13 15 20 22 22 A 12 13 13	3/4" NPT 1" NPT 1" NPT 1/4" NPT 3/8" NPT 1/2" NPT 3/4" NPT 1/4" NPT 1/4" NPT 3/8" NPT 1/2" NPT



QC-SV SERIES HIGH PRESSURE BALL VALVES (STEEL)





* Actuator packages available. Contact us for details.

Applications

The QC-SV Series ball valves can be used in a wide variety of applications such as:

- Construction equipment
- Agricultural
- Renewable Energies
- Offshore
- Gas industry

Features

QC-SV Series Ball Valves feature:

- Blow-out proof stems
- Full port (block body sizes 1/4" 1") (forged body sizes 1-1/4" - 2")
- NPT or SAE Threads
- POM (polyacetal) Seats
- Buna-N O-Rings
- Zinc Clear Plated (RoHs Compliant)

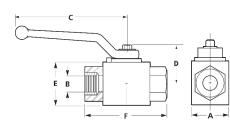
Specifications

BODY SIZE (IN)	1/4"	3/8"	1/2"	3/4" - 2"
Rated Pressure (PSI)	7350	7350	7350	6000
Temperature Range		-209	°F - 215	°F
Safety Factor 2:1				

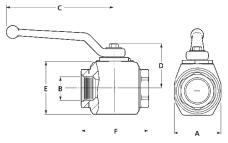


QC-SV SERIES HIGH PRESSURE BALL VALVES (STEEL)





2	
	E
	TICO





4" QCSV 8" QCSV 8" QCSV 2" QCSV 2" QCSV 2" QCSV	/-04-NPT /-4-SAE /-06-NPT /-6-SAE /-08-NPT /-8-SAE /-12-NPT	1.02 1.26 1.26 1.38 1.38 1.93	.24 .24 .39 .39 .51 .51	 4.21 4.21 4.21 4.21 4.21 4.21 4.21 	1.20 1.20 1.29 1.31 1.31	1.26 1.20 1.50 1.57 1.57	2.72 2.72 2.87 3.62 3.62	1/4" NPT 7/16"-20 SAE 3/8" NPT 9/16"-18 SAE 1/2" NPT 3/4"-16 SAE
8" QCSV 8" QCSV 2" QCSV 2" QCSV 2" QCSV	/-06-NPT /-6-SAE /-08-NPT /-8-SAE	1.26 1.26 1.38 1.38	.39 .39 .51 .51	 4.21 4.21 4.21 4.21 	1.29 1.29 1.31	1.50 1.50 1.57	2.87 2.87 3.62	3/8" NPT 9/16"-18 SAE 1/2" NPT
8" QCSV 2" QCSV 2" QCSV	/-6-SAE /-08-NPT /-8-SAE	1.26 1.38 1.38	.39 .51 .51	4.21 4.21 4.21	1.29 1.31	1.50 1.57	2.87 3.62	9/16"-18 SAE 1/2" NPT
2" QCSV 2" QCSV	/-08-NPT /-8-SAE	1.38 1.38	.51 .51	4.21 4.21	1.31	1.57	3.62	1/2" NPT
2" QCSV	/-8-SAE	1.38	.51	4.21				
					1.31	1.57	3.62	3/4"-16 SAE
4" QCSV	/-12-NPT	1.93	79	6 50				
			./ 5	6.50	1.91	2.24	3.82	3/4" NPT
4" QCSV	/-12-SAE	1.93	.79	6.50	1.91	2.24	3.82	1-1/16"-12 SAE
" QCSV	/-16-NPT	2.36	.94	6.50	1.95	2.36	4.45	1" NPT
" QCSV	/-16-SAE	2.36	.94	6.50	1.95	2.36	4.45	1-5/16"-12 SAE
/4" QCSV	/-20-NPT*	2.36	.94	6.50	1.95	2.36	5.16	1-1/4" NPT
/4" QCSV	/-20-SAE*	2.36	.94	6.50	1.95	2.36	5.16	1-5/8"-12 SAE
/2" QCSV	/-24-NPT*	2.36	.94	6.50	1.95	2.36	5.47	1-1/2" NPT
/2" QCSV	/-24-SAE*	2.36	.94	6.50	1.95	2.36	5.47	1-7/8"-12 SAE
	/4" QCS\ /4" QCS\ /2" QCS\	 /4" QCSV-20-NPT* /4" QCSV-20-SAE* /2" QCSV-24-NPT* 	/4" QCSV-20-NPT* 2.36 /4" QCSV-20-SAE* 2.36 /2" QCSV-24-NPT* 2.36	/4" QCSV-20-NPT* 2.36 .94 /4" QCSV-20-SAE* 2.36 .94 /2" QCSV-24-NPT* 2.36 .94	/4" QCSV-20-NPT* 2.36 .94 6.50 /4" QCSV-20-SAE* 2.36 .94 6.50 /2" QCSV-24-NPT* 2.36 .94 6.50	/4" QCSV-20-NPT* 2.36 .94 6.50 1.95 /4" QCSV-20-SAE* 2.36 .94 6.50 1.95 /2" QCSV-24-NPT* 2.36 .94 6.50 1.95	/4" QCSV-20-NPT* 2.36 .94 6.50 1.95 2.36 /4" QCSV-20-SAE* 2.36 .94 6.50 1.95 2.36 /2" QCSV-24-NPT* 2.36 .94 6.50 1.95 2.36	/4" QCSV-20-NPT* 2.36 .94 6.50 1.95 2.36 5.16 /4" QCSV-20-SAE* 2.36 .94 6.50 1.95 2.36 5.16 /2" QCSV-24-NPT* 2.36 .94 6.50 1.95 2.36 5.47

* Reduced to 1" Port

ITEM#	SIZE	PART NO.	Α	В	С	D	E	F	Thread
1315	1-1/4"	QCSV-20-NPT-FP	2.99	1.26	8.30	2.10	3.30	4.50	1-1/4" NPT
1325	1-1/4"	QCSV-20-SAE-FP	2.99	1.26	8.30	2.10	3.30	4.50	1-5/8"-12 SAE
1316	1-1/2"	QCSV-24-NPT-FP	3.27	1.50	8.30	2.73	3.62	5.30	1-1/2" NPT
1326	1-1/2"	QCSV-24-SAE-FP	3.27	1.50	8.30	2.73	3.62	5.30	1-7/8"-12 SAE
1317	2"	QCSV-32-NPT-FP	3.94	1.89	8.50	3.15	4.37	5.50	2" NPT
1327	2"	QCSV-32-SAE-FP	3.94	1.89	8.50	3.15	4.37	5.50	2-1/2"-12 SAE

DIMENSIONS IN INCHES

Locking	Kits
ITEM#	PART NO.
1340	QCLK-1 (Fit

1340	QCLK-1 (Fits 1/4"-1/2" QCSV Valves)
1341	QCLK-2 (Fits 3/4"-1-1/2" QCSV Valves*)
1342	QCLK-3 (Fits 1-1/4"-2" QCSV Full Port Valves)

* 1-1/4" - 1-1/2" Reduced Port





QC-BV SERIES LOW PRESSURE BALL VALVES - BRASS



Features

QC-BV Series Ball Valves feature:

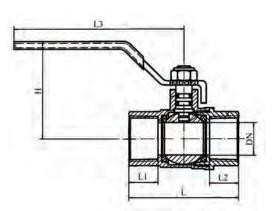
- Forged brass body
- Stamped steel handle with red vinyl grip
- Pure PTFE seats
- Full port
- Chrome-plated brass ball

Specifications

BODY SIZE (IN)	1/4" - 2 1/2"	3" - 4"
Rated Pressure (PSI)	600	450
Temperature Range	-22°F to +	-365°F
Safety Factor 4:1		

ITEM#	SIZE	PART NO.	L	L1	L2	L3	н	DN	Thread
1300	1/4"	QCBV-04-NPT	1.62	.41	.41	3.14	1.77	.31	1/4" NPT
1301	3/8"	QCBV-06-NPT	1.73	.41	.41	3.14	1.81	.39	3/8" NPT
1302	1/2"	QCBV-08-NPT	2.19	.55	.55	3.91	2.24	.59	1/2" NPT
1303	3/4"	QCBV-12-NPT	2.38	.55	.55	3.91	2.36	.75	3/4" NPT
1304	1"	QCBV-16-NPT	3.23	.83	.83	4.50	2.72	.98	1" NPT
1305	1-1/4"	QCBV-20-NPT	3.78	.93	.93	4.80	3.11	1.26	1-1/4" NPT
1306	1-1/2"	QCBV-24-NPT	4.05	.89	.89	5.59	3.68	1.57	1-1/2" NPT
1307	2"	QCBV-32-NPT	4.80	.98	.98	5.59	3.99	1.97	2" NPT
1350	2-1/2"	QCBV-40-NPT	5.59	1.14	1.14	8.50	4.98	2.48	2-1/2" NPT
1351	3"	QCBV-48-NPT	6.45	1.22	1.22	8.50	5.12	2.95	3" NPT
1352	4"	QCBV-64-NPT	7.50	1.30	1.30	8.84	6.18	3.74	4" NPT

DIMENSIONS IN INCHES





QC-CV SERIES HYDRAULIC IN-LINE CHECK VALVE (STEEL)

Hard Seat Design



Applications

QC-CV Series Check Valves are designed to stop the flow of fluid in one direction while allowing free flow in the opposite direction.

Specifications

Body Size (in)	1/4	3/8	1/2	3/4	1
Rated Pressure (PSI)	5000	4000	4000	3000	3000
Rated Flow (GPM)	3	6	12	28	50
Temperature Range		-20° F	= to +3	00° F	
Cracking Spring Pressure			5 PS	I	

8

19

24

36

L

50.7

62.2

79.2 30

82.9

106.1 45


1/4" NPT

3/8" NPT

1/2" NPT

3/4" NPT

1" NPT



Features

QC-CV Series Check Valves feature:

- Metal to metal seat for use with hydraulic and corrosive fluids
- 5 PSI spring cracking pressure

1158 QCCV-1F-NPT-1"-5

DIMENSIONS IN MM

ITEM# PART NO.

1154 QCCV-14F-NPT-1/4"-5

1155 QCCV-38F-NPT-3/8"-5

1156 QCCV-12F-NPT-1/2"-5

1157 QCCV-34F-NPT-3/4"-5



INTERCHANGE CHART

QCT	EATON	PARKER	DIXON	SAFEWAY	STUCCHI	FOSTER	FASTER	DNP	HOLMBURY
QC-AG	х	4000	AG	S20	IR/IRV	Х	NS/NV	PDS1	DIN
QC-HP	HP3	3000	т	S30	IV	Х	PVV	PVS	PS
QC-A	5600	6600	К	S56	BIR	ISO-A	AN	ANV	IA
QC-B	НК	60	Н	S10	IRB	FHK	HN	HNV	IB
QC-FF	FF	FF/FE/FEM	ΗT	FF	A PREMIER	FF	FF/2FFI	FF-GP	HQ
QC-V	FD96	FET	VEP	Х	VEP	Х	Х	PST4	Х
QC-FB	5100	6100	W	S51	W	FWN	FB	VFF	WSC
QC-ST	ST	ST	Е	Х	Х	FST	Х	Х	Х



Products in this catalog can cause serious injury to equipment and persons if not used properly. Never exceed rated pressures stated in this catalog. Stated working pressures are rated in p.s.i. Inspect products on a regular basis while in service. Products in this catalog are used in thousands of applications in varying situations. It is not possible for us to warranty the use of a specific

product for a singular application. The user is responsible for selecting, installing and testing the final configuration to insure that all performance, safety and warning requirements are met.

About industry Interchanges... it is possible to connect two different manufacturers' parts together so that they will effect a seal and work properly in a fluid system. QCT cannot guarantee the quality, workmanship, dimensions or tolerances of the other manufacturers' parts, even though they might be interchangeable. Therefore, whenever mixing parts, the final assembly must always be tested before being put into service. Failure to test could result in a sudden failure of the coupling causing severe personal injury or death.

Over-pressurization could result in a sudden failure of the coupling causing severe bodily injury or death. Be sure to select the proper coupling for your application and use it only within the specified service pressure range.

Couplings do wear out and must be routinely checked for condition and replaced if necessary.

Never use a ball valve or check valve beyond it's published working pressure.



TERMS AND CONDITIONS

Quick Coupling Technologies (herein called "QCT") warrants the products described in this catalog to be free from defects in material and workmanship for a period of (1) year from date of shipment by QCT under normal use and service.

QCT's sole obligation under this warranty being limited to repairing or replacing, at it's option, any product found to QCT's satisfaction to be defective upon examination. The repair or replacement of any defective product will be made without charge for parts or labor.

This warranty shall not apply to: (a) parts or products that have been subject to abuse, negligence or misapplication. (b) parts that have been added to the original product, such as but not limited to fittings, bushings and reducers, and were not an original part of the product originally provided. (c) parts that have been altered or repaired by someone other than QCT.

To the extent permitted by law, this limited warranty shall extend only to the buyer and any other person reasonably expected to use or consume the goods who may become injured by any breach of said warranty. No action may be brought against QCT for an alleged breach of warranty unless such action is instituted within one (1) year from the date of the cause of action accrues.

Other than the obligation of QCT set forth herein, QCT disclaims all warranties, expressed or implied, including but not limited to any implied warranties of merchantability or fitness for a particular purpose, and any other obligation or liability. The foregoing constitutes QCT's sole obligation with respect to damages, whether direct, incidental or consequential, resulting from the use or performance of the product.

Product dimension, performance, characteristics or material properties are subject to change without notice.

Payment

Net 30 day terms will apply after credit has been established. Automatic C.O.D. if invoice is not paid within a maximum of 60 days. We accept most major credit cards. Pricing subject to change without notice.

Returned Goods

All returns MUST be assigned an RGA number, The RGA number must appear on all paperwork. If any product is being sent back for any other reason than product defect, a 20% restocking charge will be deducted from the credit. Products being sent back for credit must be in re-saleable condition and the freight must be prepaid. Credit balances can be offset by material purchases only. Any credit issued by QCT must be used within a 6 month period from date it was issued. Cash payments are NOT ALLOWED under any circumstances.

Insurance

QCT carries product liability insurance and will provide a copy at your request.

Billing or Shipping Errors

Errors in shipping or billing must be reported within 10 days of receipt of order.

Special Orders

Special orders are non-cancelable and non-returnable. Products that are considered "special" will be noted on all order confirmations.

Brand names used in this catalog are the property of their respective manufacturers.



WWW.QCTCOUPLINGS.COM

GENERAL SALES INFORMATION/ORDERS

sales@qctcouplings.com ordersonly@qctcouplings.com PH: 440-349-7447 or 888-282-1122 FAX: 440-349-0324